

### HOW TO WRAP YOUR \$UBX TOKENS

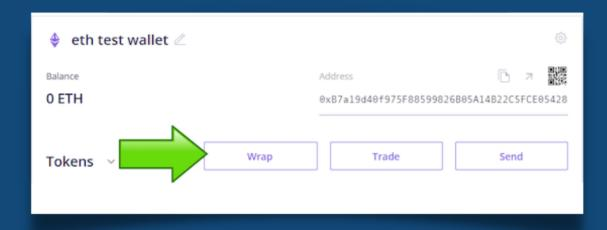
## **UBISTAKE**



# HOW TO WRAP YOUR \$UBX TO SEND BACK TO AN EXCHANGE SUCH AS KUCOIN

### 1.WRAP YOUR TOKENS

Click on "WRAP" in your ETH wallet.

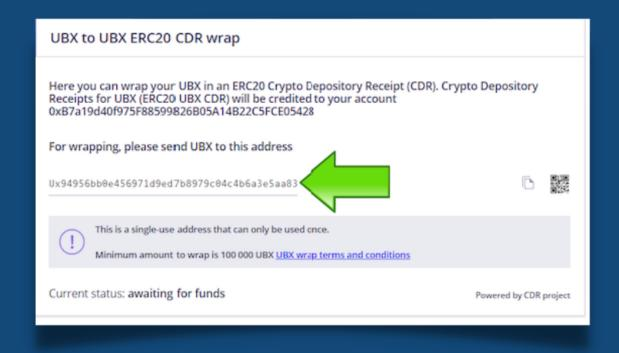


Please note: You will need to wrap your UBX tokens to send them back to an exchange.



The following warning will appear. Please ensure you're wrapping a minimum of 100,000 UBX tokens to ETH.

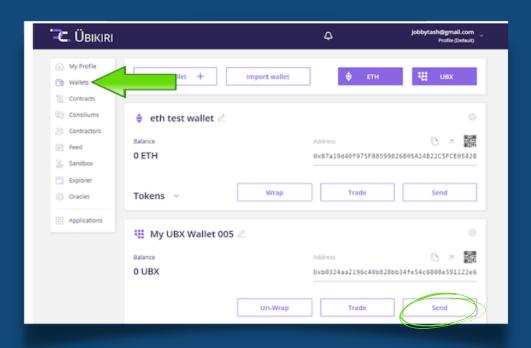
### 2.COPY YOUR ONE TIME WRAP ADDRESS



#### 3.SELECT YOUR WALLET

Click the "WALLETS' tab in the side menu. You will be redirected to your Ubikiri wallets.

Click "SEND" in the UBX wallet you wish to send your tokens from. In this case it's "MY UBX WALLET 005".



#### **4.SELECT AMOUNT TO WRAP**

Enter the amount you wish to wrap. If you're met with an error here and the "GAS FEE" is not sufficient, be sure to alter the amount to be wrapped so that the gas is covered.



### **5.PASTE YOUR ETH ADDRESS**

Paste your one time ETH wrap address in the "RECEIVER ADDRESS" and click "CONTINUE".

Congratulations you have successfully wrapped your UBX tokens in preparation to send them back to an exchange.



